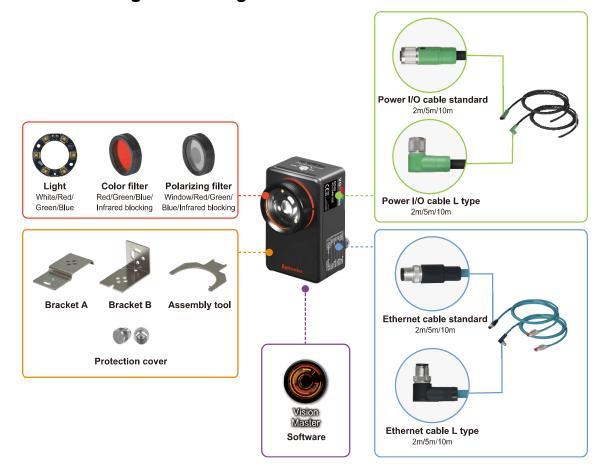
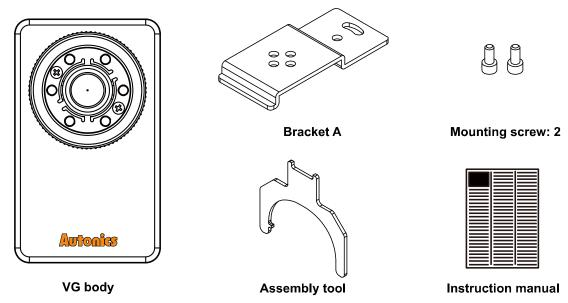
**Autonics** 

# 1.2 Accessory and sold separately

# 1.2.1 Overall configuration diagram



#### 1.2.2 **Accessory**





- Visit our homepage (www.autonics.com) to download vision sensor program (Vision Master). Before using the product, please check whether all accessories above are included. If there is a damaged or missing accessory, please contact Autonics sales team or retailer.



Please refer to the model name below, when purchasing the lost accessory.

Assembly tool








# 1.2.3 Sold separately

■ Light<sup>※</sup>



\*Besides offered light, another type of lights are sold separately.


## Color filter




Polarizing filter



## ■ Power I/O cable




#### Ethernet cable



Protection cover\*



Bracket B



XProtection cover protects unused connectors from foreign substances.

When installing the protection cover, please tighten the cover with hand.

Vision panel

