




Ø16 Mushroom-head Push Button Switches

Ø16 Mushroom-head Push Button Switches (S16BR Series)



A-44 **Autonics**

Ø16 Panel Cut-out Dimensions

(unit: mm)

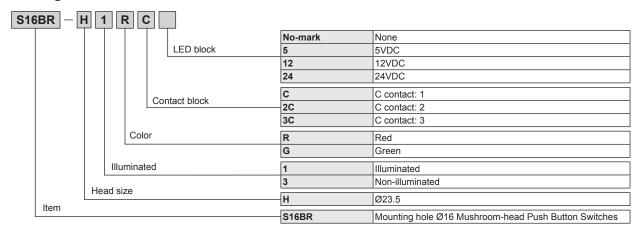
Туре			A	В	Panel Cut-out Dimensions
Push Button Switches	Round (S16PR Series)		20	21	Min. A ^{±0.5} Ø16.2
	Square (S16PRS Series)		20	21	
	Rectangular (S16PRT Series)		25	21	
Selector Switches	Round (S16SR Series)	9	20	21	
	Square (S16SRS Series)		20	21	
	Rectangular (S16SRT Series)	•	25	21	
Key Selector Switches	Round (S16KR Series)		20	21	
	Square (S16KRS Series)		20	21	
	Rectangular (S16KRT Series)		25	21	
Mushroom-head Push Button Switches (S16BR Series)			24	24	
Emergency Switches (S16ER Series)			40	40	
Pilot Lights	Round (L16RR Series)		20	21	
	Square (L16RRS Series)		20	21	
	Rectangular (L16RRT Series)		25	21	

A-48 Autonics

Ordering Information

Mushroom-head Push Button Switches

Mounting hole Ø16 Mushroom-head Push Button Switches




A-24 Autonics

AAccessories

Common Accessories

Contact Blocks and LED Blocks for Ø16 Control Switches

Ordering Information



Contact block and LED block removal
 Separate the unit using a flat-head (-) screwdriver.



- X1. Only for LED blocks.
- X2. Only for Ø16 emergency switches.

Item	Appearance	Model	Туре	Features
Contact block	SA16-CB ZSOVAL SA Autoaics	SA16-CB	B contact (normally closed)	For Ø16 emergency switches
	SA16-CC 250/ACJA/ 170/ASA.	SA16-CC	C contact (normally open, normally closed)	_
LED block	SA16-L5R RAYDO Zenn Autonics	SA16-L5□ (5VDC) SA16-L12□ (12VDC) SA16-L24□ (24VDC)	DC voltage type	Diverse, vibrant, high luminance LEDs (red, blue, green, yellow, white)

Locking Handle for Switches

Applied switches	Appearance	Model	Note
Ø16	O	SA16-LH	For locking switch nuts behind the panels

Accessories By Item

Item	Appearance	Model	Dimensions	Note
Lens remover for Ø16 push button control switches or pilot lights		SA16-RM		Lens remover for push button control switches or pilot lights

A-108 Autonics